



Scorekeeping Clinic



MEETING DECORUM

PLEASE

- Ask questions as they come to you
- Will parking lot topics as needed
- This is based on Little League Rule Book, Local Leagues may have adopted rules not covered here.
- Little League offers a free Rules Application. LL Rulebooks

From Rule Book

Note: All officials, including all managers, coaches, scorekeepers, umpires, tournament directors, district administrators, etc., should make every effort to prevent a situation that may result in the forfeiture of a game or suspension of tournament privileges. However, failure by any party to prevent such situations shall not affect the validity of a protest.





When I enter the score booth as an official of the game, I recognize:

I am a neutral party

Giving information to a team, gives that team an advantage, is no different than an official who adjusts the conditions of a game to benefit a team



LOCAL LEAGUE ADOPTION

Scorekeeping Important Notes for Tracking

Continuous Batting Order

- Late Players:
 - Up to the discretion of Manager if will have them play
 - Must be added to bottom of line-up for continuous batting order
 - Must still meet mandatory play requirement of one at bat
- Sick / Injured players
 - Skip player in continuous batting order with no penalties. May reenter the game to the discretion of the Manager/Player.
- Ejected players
 - Skip player in continuous batting order with no penalties.

Curtesy Runners

• Pitcher / Catcher must complete an At Bat mandatory play requirement before curtesy runners may be used.

Little League Official District

SCOREKEPERS

PROTESTABLE

Mandatory Play Violations
Improper Substitution
Illegal Pitcher
Illegal Catcher
Illegal Player

NOT PROTESTABLE

Judgement Calls
Unannounced Substitution
Batting Out of Turn
Runner not Tagging Up
Runner Leaving Early
Missed Bases

The misapplication of a playing rule is also a protestable offense. However, this is typically outside the purview of the scorekeeper.





Pitching
Basics





Baseball Pitch Tracking



PITCHING LOG

Pitching Log Baseball, Fill out in pencil

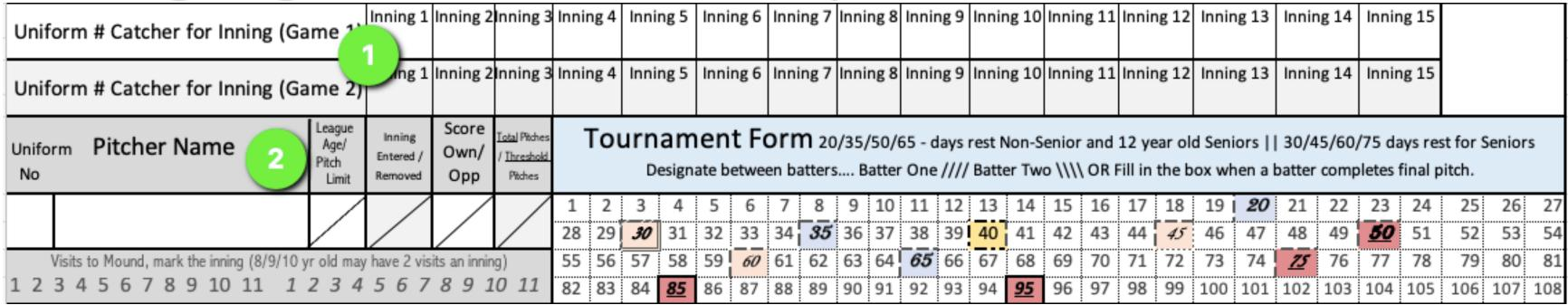
Ineligible to Pitch:		
Players based on days rest for previous games and may not pitch 3 consecutive days.	Juniors/Seniors Only-May pitch in a second game of day if they throw 30 pitches or l	ess in game 1 And league age 13 or
Catcher for 4 or more innings in a game, may not pitch that calendar day.	greater (12 League Age in Seniors, may only pitch one game a day). All other divisi	ons, only can pitch one game a day.
Ineligible to Catch: 2		
Pitches 41 or more in a calendar day, may not catch that calendar day.	If catcher for 3 or less innings in a game & pitch 21 (31 for senior) or more in a day, i	may not catch again that calendar day.
circle Game 1: Home/Visitor Threshold applies to al	Il above pitch counts	
circle Game 2: Home/Visitor Team Name		Da(4)

- 1. Fill out all players ineligible to pitch. For second game of day, add players as needed from first game.
- 2. As a pitcher becomes ineligible to catch, may fill out this information. For second game in a day, this should be filled out
- 3. Team Name for tracking those pitchers
- 4. Date of game



PITCHING LOG

Pitching Log Baseball, Fill out in pencil

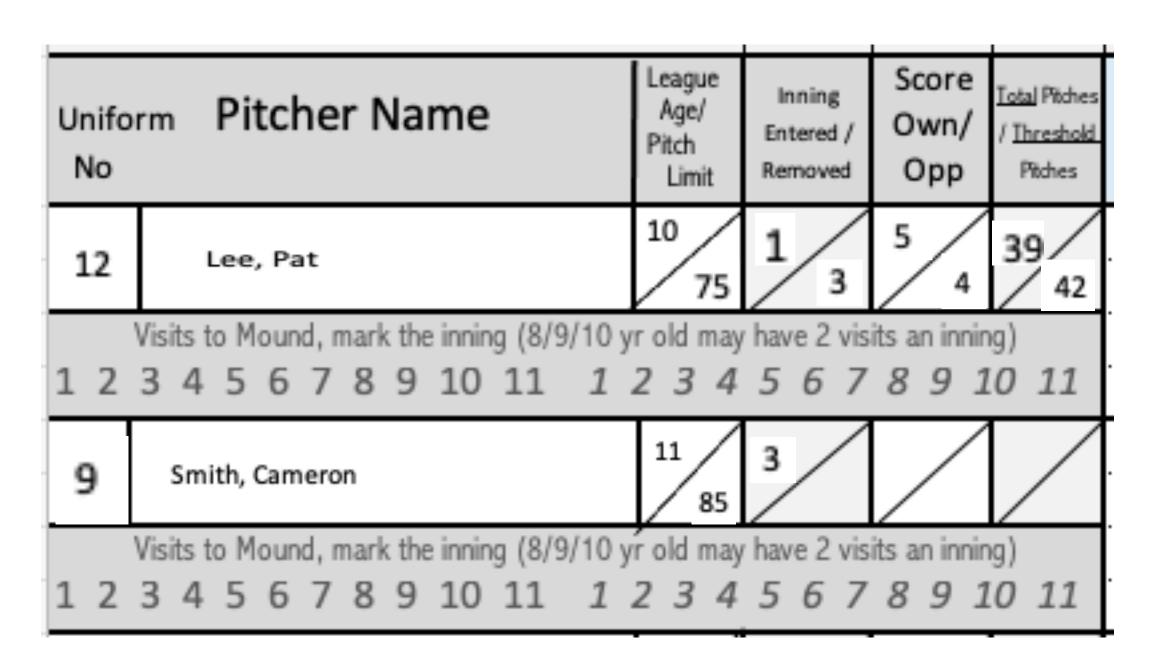


- 1. Write in Catcher(s) Uniform # each inning.
- 2. Write in starting pitcher uniform number, name, league age, maximum pitches, inning entered to pitch.
 - I. Pitching change:
 - ✓ Pitcher removed, log inning removed, score at that moment, total pitches, threshold pitches (First pitch to the last batter they pitched to)
 - ✓ New Pitcher: pitcher uniform number, name, league age, maximum pitches, inning entered.

Little League Official District

PITCHING LOG

Pitching Log Baseball, Fill out in *Pencil*



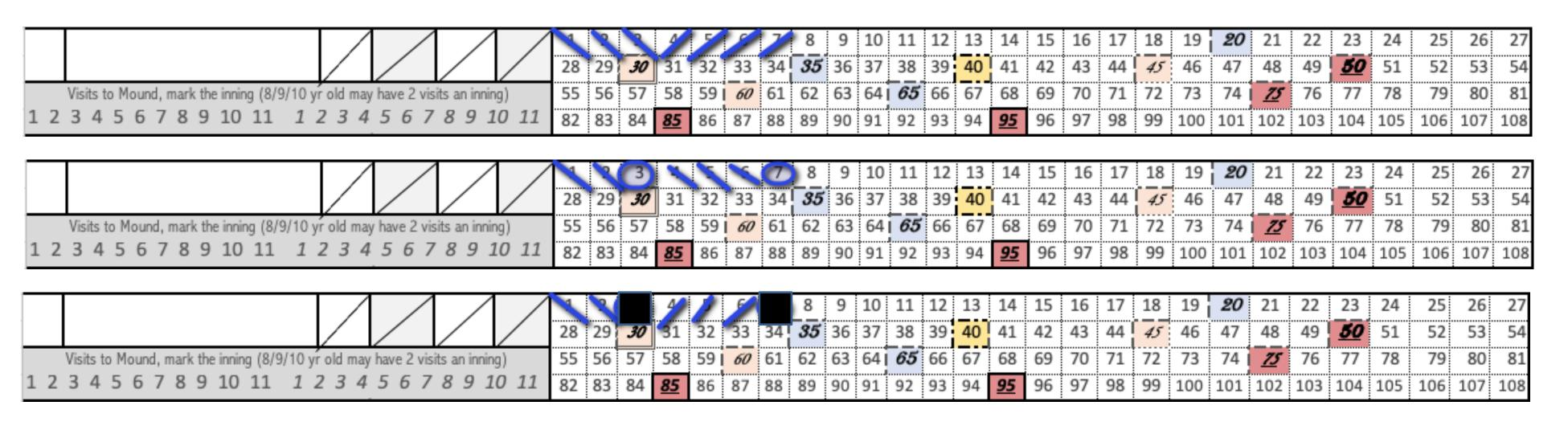
- # 12 started the game.
- In the third inning, #9 starts pitching
- Score was 5 4, pitching team has 5 runs.
- #12 started their last batter with:
 - 1st pitch is 39th pitch, last pitch thrown to batter was 42nd pitch.

This allows for you to stay on one form throughout the game yet still capture everything you need to fill out the pitching affidavit after the game is over.



COUNTING PITCHES

All methods are acceptable for tracking pitches. The key is knowing the first pitch to each batter. All methods is reflecting 3 pitches to first batter, 4 pitches to second batter.



Reminder:

Every pitch is counted, including all fouls, illegal pitches, balks with a delivered pitch, balls in an intentional walk. If umpire calls, "No Pitch", then do **not** count a pitch.

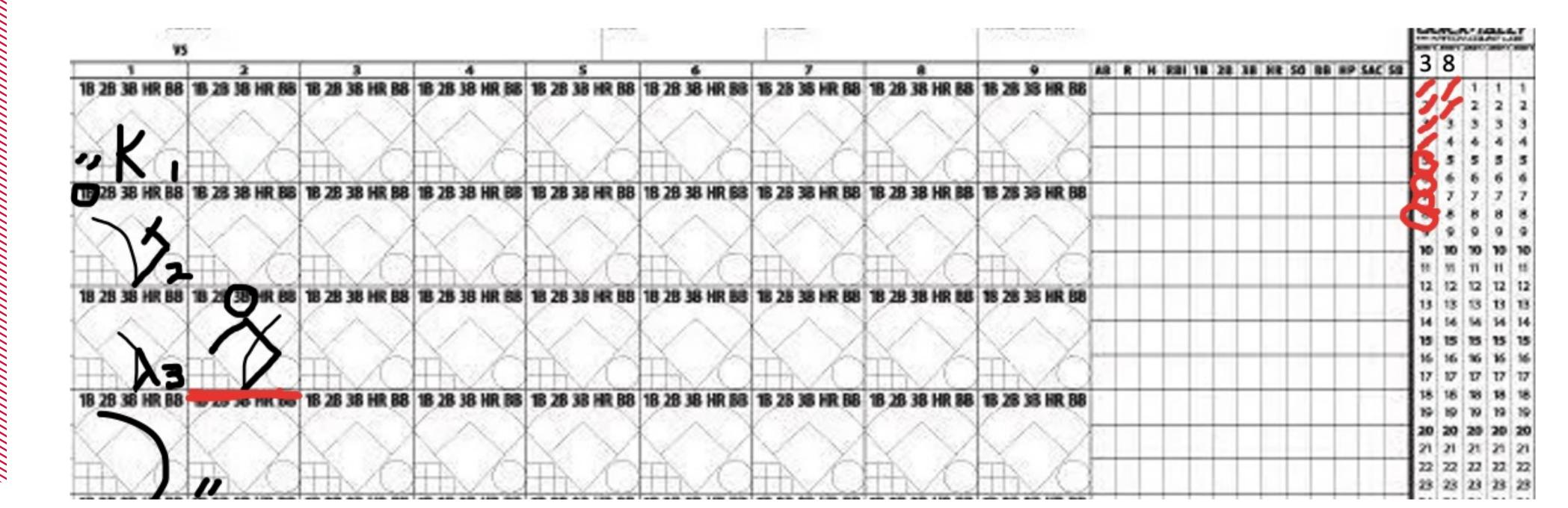
Batter steps out of box – Strike on batter, no pitch counted on pitcher (Rule 3.a)



SCOREKEPERS BOOK

Utilizing Pitch Count Area


Count pitches, one column per pitcher, checkbox the pitches as pitched. Circle last pitch for a batter.



Little League Official District

SCOREKEPERS BOOK

For baseball, log the pitch changes within the inning.



Logging Pitching Changes
Designate within the book
what batter the pitching
change happened on.

Draw a line between Players indicating where pitcher entered





Mandatory Play



MANDATORY PLAY

Defensive Player Requirements

- Player must play 6 consecutive outs:
 - Starter may be removed before mandatory play is met
 - Substitute may not be removed from defense until At Bat and Defensive requirements are met.
 - If a starter re-enters defense without first meeting mandatory play, starter must complete mandatory play before another substitution may happen.



MANDATORY PLAY

An AT-BAT, for the purposes of meeting the requirements of Mandatory Play

- Player assumes the position of a batter with no count and one of the following occurs:
 - Player is retired as a batter, or
 - Player is retired as a batter-runner, a runner or
 - Player reaches base and scores, or
 - After reaching base safely, the inning or game ends

PITCHER / CATCHER MUST COMPLETE MANDATORY PLAY BEFORE A CURTESY RUNNER MAY BE USED.





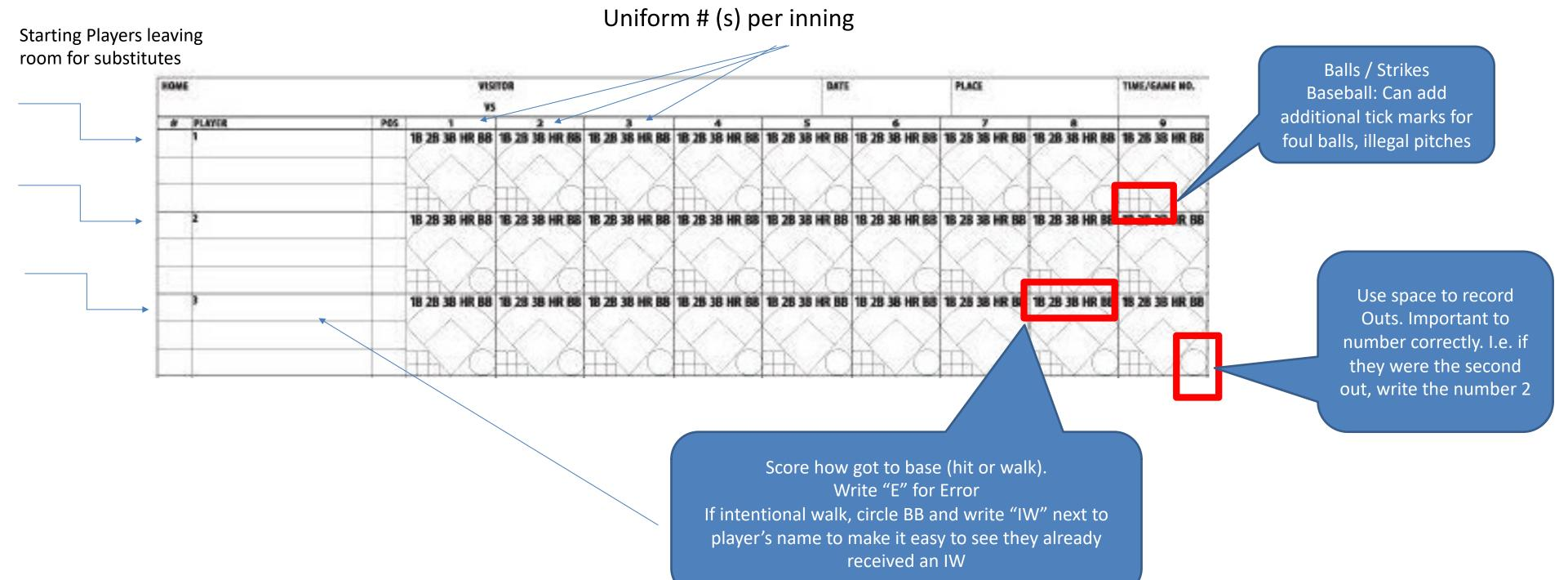
Basics

Little League Official District

SCORESHEET

DISTRICT 17 WILL HAVE STANDARD SCOREBOOKS

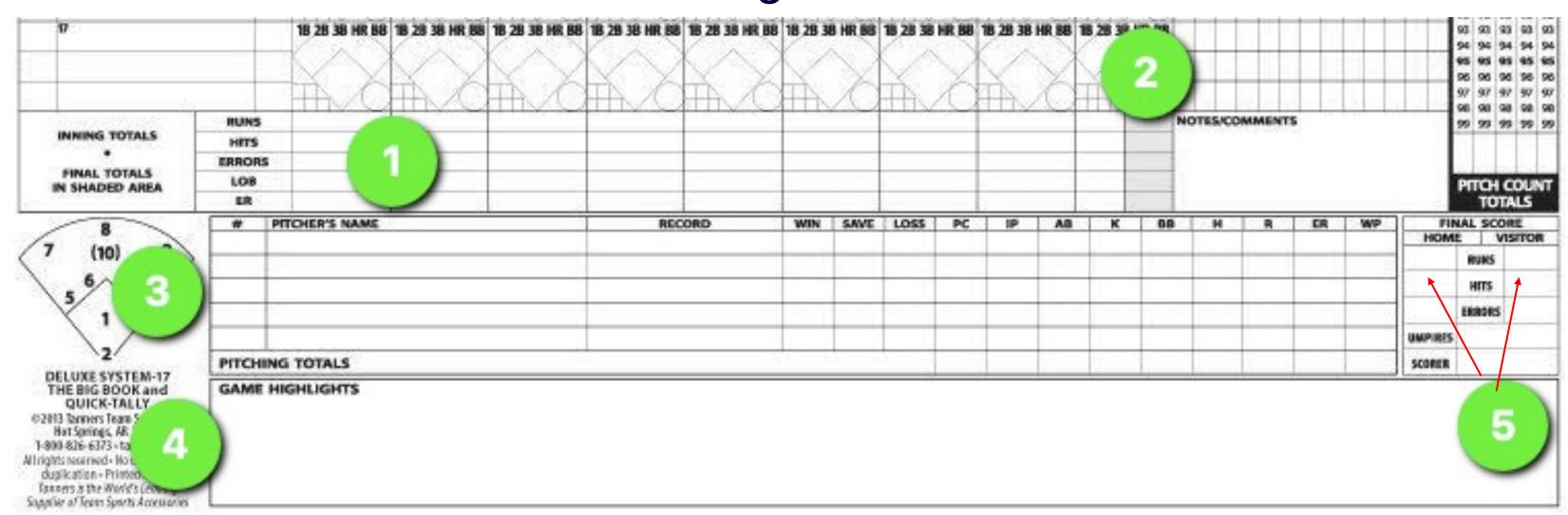
Baseball: Use space to record Catcher
Uniform # (s) per inning



Little League Official District

SCORESHEET

- 1. Minimum Record Runs each inning.
 - 1. All other stats are optional
- 2. Notes / Comments Anything noteworthy
- 3. Optional to record pitcher information
- 4. Ejections or other information about the game
- 5. Record final score of game






SCORESHEET

DISTRICT 17 WILL HAVE STANDARD SCOREBOOKS

Although there will be an official pitch counter, scorekeeper should help to compare notes. This section provides an easy solution to count all pitches.

Slash each pitch and circle last pitch to that batter. This example is 3 pitches to that batter.

Softball: Slash the inning that the pitcher pitched in



Little League Official District

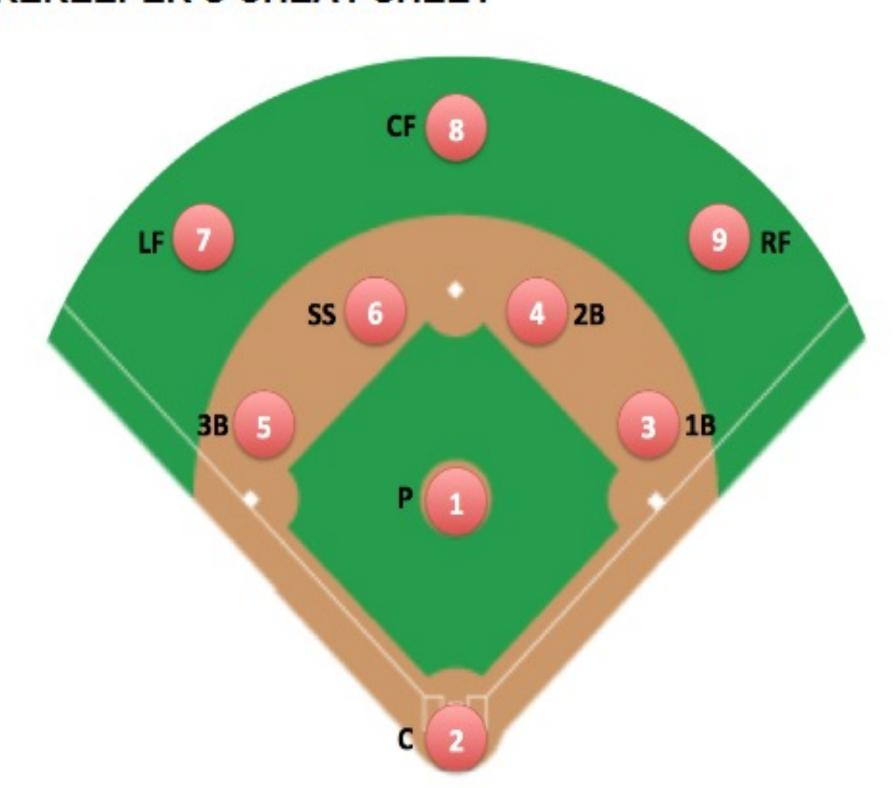
DEFENSE POSITIONS

SCOREKEEPER'S CHEAT SHEET

List of Positions and Numbers

Position	#
Pitcher	1
Catcher	2
First base	3
Second base	4
Third base	5
Shortstop	6
Left field	7
Center field	8
Right field	9

Designated Hitter should have a Position of DH.







Ways to Get on Base and Advance Baserunners

Abbrev	Meaning	Example
1B	Single	Batter is safe on first with a hit
2B	Double	Batter is safe on second with a hit
3B	Triple	Batter is safe on third with a hit
HR	Home run	Can also be a grand slam with 4 RBIs
GRD	Ground Rule Double	Ball bounces over outfield wall, batter given second base
BB	Base on balls	Batter is walked
HP or HBP	Hit by pitch	Batter is given first base due to being hit by a pitch
FC	Fielder's choice	Batter gets on base, but another runner is out – could have been the batter being out (but the fielder "chose" to make another out)
E#	Error	Fielder makes an error so batter gets on base (E3 = error made by first base)
IBB	Intentional base on balls	Batter is walked intentionally
CI	Catcher interference	Catcher's mitt interferes with bat swing, batter given first base
K E2	Dropped 3 rd strike, runner safe at first	Third strike pitch, but the catcher drops it. In Majors, batter can run to base if 1) 1 st base is unoccupied, or 2) 1 st base is occupied and there are 2 outs
#	Runner advanced by batter	Record jersey number of batter on base path for the base runner in the scorebook
SB	Stolen base	Legitimate stolen base (not WP or PB or error)
WP	Wild pitch	Pitcher's fault – catcher would have difficulties catching the ball, so a runner successfully gets to next base during another's at bat
PB	Passed ball	Catcher's fualt – pitch was thrown so catcher should have caught the ball, but missed, so a runner successfully gets to next base during another's at bat
BK	Balk	Pitcher makes illegal motion after coming to a set with a runner on base

Ways to Get Out

Standard scoring when multiple players make an out working together:

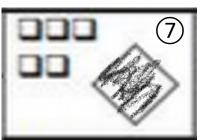
Place the position numbers of those who helped make the out in the sequence that the out was made (i.e., 9-6-3 = right fielder throws to shortstop who throws to 1st base player who gets the out).

eout swinging eout looking drive	Strike three was a swing and a miss Strike three was a called strike by the umpire L6 = line drive out catch made by shortstop F8 = fly out catch made by center field
	L6 = line drive out catch made by shortstop
drive	
	F8 = fly out catch made by center field
	, , , , , , , , , , , , , , , , , , , ,
ssisted	3U = first base was the only player who touched
	the ball and made the out at first
ole play	6-4-3 DP = short to 2 nd to 1 st
e play	5-4-3 TP = 3 rd to 2 nd to 1 st
ght stealing	Base runner tagged out while stealing
ifice	Additional notation if out led to advancing a base runner
֡	ole play e play ght stealing

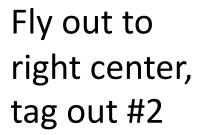
SOME BASIC KNOWLEDGE

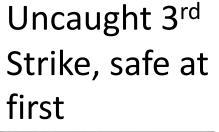


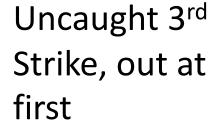
By filling in the box, this shows the batter/runner

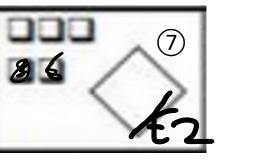


Double Play Where #2 batted into the double play

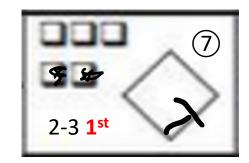






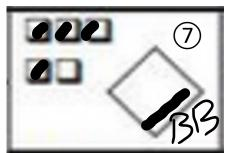


Strike, out at

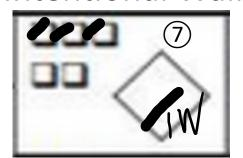


Uncaught 3rd strike does not apply to 8/9/10 year-old division.





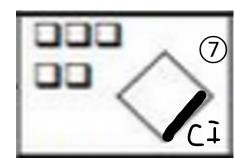
Intentional Walk




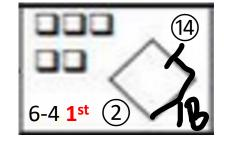
Hit by Pitch

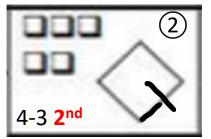


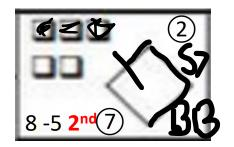
Catcher's Interference

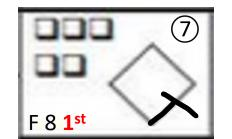








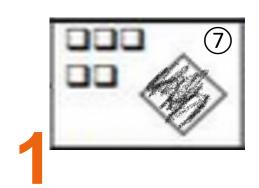




Little League Official District Florida 17


SOME BASIC KNOWLEDGE

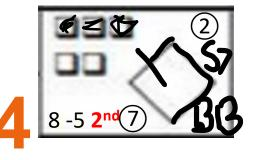
By filling in the box, this shows the batter/runner scored

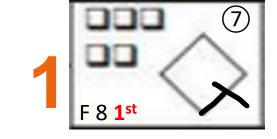


Double Play Where #2 batted into the double play

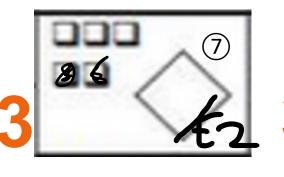
Fly out to right center, tag out #2







Uncaught 3rd
Strike, safe at first



Uncaught 3rd strike does not apply to 8/9/10 year-old division.

Uncaught 3rd

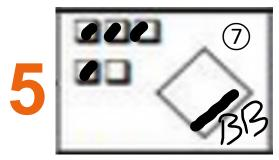
Strike, out at

first

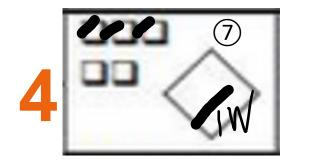
9 4

2-3 **1**st

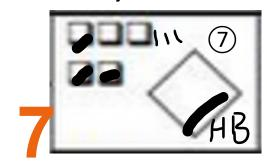
Base on Balls



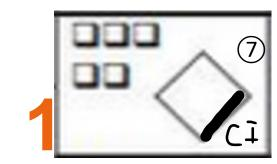
Intentional Walk



Hit by Pitch



Catcher's Interference



designates how many pitches on that batter

Little League Official District

FILLING OUT SCOREBOOK FROM LINE-UPS

CONTINUOUS BATTING ORDER

HOWE			VISITOR VS					DATE PLACE			TIME/GAME NO.	TIME/EAME NO.			OUICK-TA
# P	LAYER	P05		2	3	4	5	6	7			AR R H RRI	18 28 38 80	50 88 HP SA	5-11-035-01
0 1	Roberta Ruiz		18 28 38 HR 88	18 28 18 HR 88	18 28 38 HR 88	18 28 38 HR BI	18 28 38 HR E	8 18 28 38 HR	88 18 28 38 HR	88 18 28 38 HR	88 16 28 33 HR B6				2 2 2
					(-/\)		* /	X	X	X	\times				3 3 3
-		-	XX	XX	XX	XX	1X X	(X)		(XXXX	41× ×				1 1 1
			HIVE	Hì	HALL	HEN	HINA			MAL	HIV.				5 5 5
36 ²	Joseph Lee	7	18 28 38 HR 88	16 28 38 HR BE	18 28 38 HR 88	18 28 38 HR BI	18 28 38 HR B	8 18 28 38 HR	68 18 28 38 HR	58 18 28 38 HR	88 18 28 38 HR 88				7 7 7
								\times	\times	X.A.	X				9 9 9
-		+	HX X	X X	XX	XX	X 2	TX /	XX >	140	W X				10 10 10 1
_			HIVA	HAAC	HINAL	HIVA		HIM	110/4	HIVA					12 12 12
21 3	Isaac Choi		18 28 38 HR 88	18 28 38 HR 88	18 28 38 HR 88	18 28 38 HR BI	18 28 35 HR E	8 18 28 36 HR	BS 18 25 38 HR	58 18 28 38 HR	88 18 28 38 HR 88				13 13 13 1
\neg					(/ \)			\times	X	*/\	* /				19 15 15
-		-	1X X	HX X	HX X	A X	HX 2	HX	4X)	44					16 16 16
		_	HIVL	HINA	HIV	HING				THE STATE OF THE S		8			17 17 17 1
11	Jessica Sims	1	18 28 38 HR 88	18 28 38 HR 88	18 28 38 HR 88	18 28 38 HR R	18 28 38 HR E	8 18 28 38 HR	88 18 28 38 HR	88 18 28 38 HR	88 18 28 33 HR 88				19 19 10
					100		* / \		* ^	\mathbb{A}	*				20 20 20 2
\rightarrow		1	H X	His X	H A	A X	1 ×	VIX. V	ST 2	VH 2	Vik X	-			21 21 21 2
_		-	HALL							ATTIVA		2			23 23 23 2
7 3	Bianca Rock	5	18 28 38 HR 88	18 28 38 HR 88	18 28 38 HR 88	18 28 38 HR BI	18 28 38 HR 8	B 18 28 38 HR	88 18 28 38 HR	18 18 28 38 HR	88 16 28 33 HR BB				25 25 25 2
				1			* /	1//	\times	*/~					26 26 36 2
+		-	H A	m X	H /	HA X	1A 2	VII. 7	AT 2	1 2	4X X	-			27 27 27 2
_						HDVA.				411					29 29 29 2
3 *	Blake Jones	6	18 28 38 HR 88	18 28 38 HR 88	18 28 38 HR 88	18 28 38 HR BI	18 28 38 HR E	8 18 28 38 HR	88 18 28 38 HR	18 28 38 HR	88 18 28 38 HR 88				30 30 30 3
							* -	X	XX	X	* ^)				30 31 31 3
-		+	XX	XX	XX	XX	100	JX 3	8 X >	X)	SIX X				28 38 38 3
				HBA	HALL	HILL	HAL	HAA	HA	HAA	HIM				35 35 35 3
5	Nila Ayda	4	18 28 38 HR 88	18 28 38 HR 88	18 28 38 HR 88	18 28 38 HR IN	18 28 38 HR B	8 18 28 38 HR	58 18 25 36 HR	38 18 28 38 HR	18 18 28 33 HR BB				36 36 36 3
	***************************************	-					* ^	X	$X \wedge A$	X	* 2				7 7 7 7
-		+	XX	IX X	X X	XX	TX X	14		JX)					39 39 39 3
			HALL	HIVE	HALL	HINA	HINA		HAA	AHRA	HI C				40 40 40 4
92 *	Maria Gomez	9	18 28 38 HR 88	18 28 38 HR 88	18 28 38 HR 88	18 28 38 HR BI	18 28 38 HR B	B 18 28 38 HR	88 18 28 38 HR	38 18 28 38 HR	88 18 28 38 HR 88				47 47 47 47 47 47 47 47 47 47 47 47 47 4
							X	XX	X	* ^	* /\				6 6 6
-		-	X.X	XX	X X	X	IX Z	JX 3		(X.)	4X X				45 45 45
-		-	HAZO	HA.C.	HAZ	HAVE		HAA		MAL					46 46 46 4
L P	Timothy Hays	3	18 28 38 HR B8	18 28 38 HR 88	18 28 38 HR 88	18 28 38 HR 88	18 28 38 HR B	8 18 28 38 HR	88 18 28 38 HR	38 18 28 38 HR	18 18 28 33 HR 88				40 40 40 4
\neg					(A)		X / \	XX	XX	* /\	* ^ 3				40 40 40
-		-	XX	XX	IX X	IX X	1 >	140							50 50 50 5
				HAZO	HALL	HIVE		HIM	HAA	MACH					\$1 \$1 \$1 \$ 32 52 52 5
7 10	Leonard Oswald		18 28 38 HR 88	18 28 38 HR BS	18 28 38 HR 88	18 28 38 HR BI	18 28 38 HR E	8 18 28 38 HR	68 18 28 38 HR	38 18 28 38 HR	88 18 28 3S HR BE				9 9 9
							X/\	$\times \wedge$	X	X					54 54 54 5 88 88 88 8
\rightarrow		+-	XX	XX	XX	XX	IX >	X	4 X >	JX)	4 X X				56 56 56 5
- 300			HAZO	HIVA	His	HIVE	HILL	HAA	HAA	HA					37 37 37 3
3 11	Ivan Gerhold	8	18 28 38 HR 88	18 28 38 HR 88	18 28 38 HR 88	18 28 38 HR B	8 18 28 38 HR	IB 1B 2B 3B HF	88 18 28 38 HR	88 18 28 38 HR	88 18 28 38 HR BI	3			50 50 50
	V00000000	100	KA 3				* /	X		XX	XA				60 60 60
_		-	XX	XX	XX	XX	XX	(X)	XLX)	TX)	XX				67 61 62 62 62 62
			HAZO	HAA	HALL	HAA	HALL	HIM	HALL	HAA	HILL	1			ର ର ର
5 12	Anne Harrison	2	18 28 38 HR 88	18 23 38 HR 58	18 28 38 HR 88	18 28 38 HR BI	8 18 28 38 HR	18 28 38 HF	88 18 28 38 HR	88 18 28 38 HR	88 18 28 38 HR BI	3			64 64 64
	Anne Hullison	-	(^)				X X	X		Y	1				66 66 66
_			XX	XX	XX	XX	IV >	(X)	XIX >	A X	XX X				67 67 67
				TIN A	VIII A	V 10-3	ALL NO.	MITTER OF	A THE SE	The state of					68 68 68

Little League Official District

FILLING OUT SCOREBOOK FROM LINE-UPS

SOME HIGHLIGHTS

HOVE			HOR			D	ATE	PLACE		TIME/GAME NO.	ouc	TAL
# PLAYER	POS	1 1	2				- 4	2		9 AB R H RBI 18 28 38 NR		-
0 Roberta Ruiz	-	18 28 38 HR 88	18 28 18 HR 58	18 28 38 HR 88	18 28 38 HR 58	18 28 38 HR	B8 18 28 38 H	18 18 28 38 HR	88 18 28 38 HR	18 18 28 38 HR 88	1 1	1.1
	+	$\langle \cdot \rangle$					X	Y A	Y A	$Y \wedge Y + \cdots +$	2 2	3 3
Ineligible pitch	-	XX	XX	XX	XX	IX)		$\times \times \times$			4 4	4 4
		HAZC	HALL	HALL	HAA	HAZ	HAM	DAAHO	HAA		5 5	5 5
36 ² Joseph Lee	7	18 28 38 HR 88	16 28 38 HR BE	18 28 38 HR 88	18 28 38 HR BE	18 28 38 HR	BB 18 28 38 HF	88 18 28 38 HR	88 18 28 38 HR	38 18 28 38 HR 88	7 7	7 7
	-			(A)		Y A	YA	Y	YA	\times \wedge \times	* * *	8 8
		XX	XX	XX	XX	LY 3	Z X S	XXX	100 2		10 10	70 10
		HAZO	HAZO	HAVE	HAC	MARI	HAN	HAA	HAA		10 10	11 11
1 Isaac Choi		18 28 38 HR 88	18 28 38 HR 88	18 28 38 HR 88	18 28 38 HR BE	18 28 38 HR	88 18 28 36 H	88 18 28 38 HR	88 18 28 38 HR I	18 18 28 38 HR 88	12 12	12 I
13ddc Choi	-			1	100	V.A.	V	Y	Y	$V \wedge V + + + + + + + + + + + + + + + + + $	14 14	56 1
		N Y	N X	N X	VY						15 15	15 1
		IIA A	THA AC	TAK	TANK	TAX	THAN	TAK	THAT		16 16	D 1
1 * Jessica Sims	1	18 28 38 HR 88	18 28 38 HR 88	18 26 38 HR 88	18 28 38 HR BE	18 28 38 HR	BB 1B 2B 3B H	18 18 28 38 HR	88 18 28 38 HR I	18 18 28 38 HR BB	18 18	18 1
1 * Jessica Sims	1		7	7	V	777	A		V		19 19 20 20	19 1 25 2
Verbal IW		VV	VV	V		1/3						21 2
	1 8	TA A	TIA C			TIL Y	NI ZIIV		THE Y			22 2
3 D: DI	100	18 28 38 HR BB	18 79 18 HP 88	18 28 38 HE SS	18 38 38 MB RI	10 20 30 40	RR 1R 2R 3R H	182 18 28 38 HR	RR 18 28 38 MR	98 18 28 38 HR 88	23 23 24 24	23 2
Bianca Rock	5	10 20 30 111 00	0.20 20 in 0		10.25 30 III. 00	- DAD 35 IRI	00 10 20 10		0 10 30 IM		100,000	25 2
		K/N/	1				1		1/		26 26	36 3
		HX A	m /	11	The A	17	MITS A	ATT 2	1		27 27 28 28	27 2
	-						20 40 40 40 10				2.74.52.4	29 2
3 Blake Jones	6	18 28 38 HR 88	18 23 38 HR 80	18 28 38 HK 88	18 28 38 HR 88	16 28 36 HK	BB 18 28 38 H	183 18 25 35 HR	88 18 25 38 HK	18 18 28 38 HR BB	30 30	30 3
Ineligible Catch						* *	\times	XX	XX	$\times \wedge \times $	50 (50)	32 3
mengiore eatern	_	X X	XX	XX	XX	130		2 4 2	44		28 38	33 3
		HAAL	HAVE	HAR	HIA	HA	HIM	HAVE	HAA		34 34 35 35	34 3
5 Nila Ayda	4	18 26 38 HR 88	18 28 38 HR 86	18 28 38 HR 88	18 28 38 HR BE	18 28 38 HR	BB 1B 2B 3B H	18 18 28 38 HR	88 18 28 38 HR I	18 18 28 38 HR B8	36 36	36 3
	-	()					X	X	X	$X \wedge Y + \cdots + Y \wedge X \wedge X \wedge Y + \cdots + Y \wedge Y$	27 27	37 3
	_	X	XX	XX	XX			ZX >			36 38	38 3
		HAZO	HAZ	HAZ	HAA	HAA	HAN	THAT	HAR		40 40	40 4
2 Maria Gomez	9	18 28 38 HR 88	18 28 38 HR 88	18 28 38 HR 88	18 28 38 HR 88	18 28 38 HR	BB 18 28 38 H	88 18 28 38 HR	88 18 28 38 HR	18 18 28 38 HR 88	40 40	41 4
- Iviaria Gornez	9					VA	VA	VA	VA	$V \wedge V + \cdots + V$	49.49	42 4
		VV	V		N. Y			1			44 44	44 4
		HA /	HALO	HAC	HA.	TAX	N ATT	TA A	The K		48 48 46 46	45 4
9	١,		1B 2S 3B HR 88	18 28 38 HR 88	18 28 38 HR 88	18 28 38 HR	BB 1B 2B 3B H	183 18 28 38 HR	98 18 28 38 HR I	88 18 28 38 HR 88	47 47	
Timothy Hays	3			V > -		V	V	V	V X			48 4
			V	VV	VV							40 4 50 5
		TA AT			The A	The A			TAX		SI SI	51 5
- 10	-	18 26 38 HR 88	18 78 18 HD RE	1R 2R 3R HD RR	18 38 18 HD RE	18 38 38 HR	RR 1R 3R 3R H	ER 18 28 38 HR	RR 1R 2R 3R HR I	88 18 28 38 HR BB	S2 52 53 53	52 5
7 Deonard Oswald		2			-						34 34	54 5
tart catch B5	2 5								1		55 55	55 5
		The As	The A	The A	TIN /	TIN A	The second		The A		56 56 57 57	55 5
		30 30 30 40	70 70 10 10		100 100 100 100	1 1 2 2	00 10 10 10 10		00 10 20 20 40	ATTRICAL ACTION	Cara	TSM T
3 Tivan Gerhold	8	16 ZS 38 HR 88	16 ZS 36 HR 66	10 28 38 HR 88	18 28 38 HR BI	15 25 36 HR	BB 16 28 38 H	15 25 35 HR	D6 18 25 38 HR	98 18 28 38 HR 98	50 50	50
	- 3	1 / 3				1/	XA		XX	* ~ *	60 60	
		XX	XX	XX	XX	TX 3	SAY.	XXX)	ATT)		62 62	
100		HINA	HAA	Hì	HIM	HIM	HAV	CHINA	Att		6 6	63
5 Anne Harrison	2	18 28 38 HR 88	18 23 38 HR 88	1B 2B 38 HR B8	18 28 38 HR BE	8 18 28 38 HR	BB 18 28 38 H	R 88 18 28 38 HR	BB 18 28 38 HR	88 18 28 38 HR 88	64 64	64
	_	(^)		X	X A	X	XA	X	X	X / Y	66 66	66
Stop catch B5	NP 5	5 \	XX	XX	XX	TX >	ZX	XX >			67 67	67
neligible pitch		HA A	HA A	HAA	HAR	HAN	3113	CHAI	HAN		68 69	68 6
41	-	10 20 20 10 00	NO 30 30 110 00	TO 20 20 HE OF	10 10 10 ID W		00 10 30 30 11	0 00 00 00 00 UD	00 10 20 20 10	50 50 50 50 F0 50		200

SCORING FOR INJURY/SICK/EJECTED



HOWE		WIS WS	HOR			DAT		PLACE		TIME/GAME NO.	OURCE TALL
# PLAYER	P05	3	2 10 10 10 10 00	3 20 20 20 20 00	4 10 10 10 10 00	5 20 20 20 00	6 10 30 30 UD 00	7 30 30 30 40 00	8 40 00 30 UD 80	9 AB R H EBI 18 28 38 NR 50 88	HP SAC 50
0 Roberta Ruiz		18 28 38 HR 88	80 ,20 30 nit 00	10 20 36 HK BO	10 20 36 HK 50	10 20 30 HK DO	10 20 30 MK 30	10 20 30 FIX DO	1B 2D 36 FIK BG	16 26 35 HK 56	2 2 2 2
Ineligible pitch		V V	N. V.	VV		VV	VV	VV	VV		3 3 3 3
		THE ACT	TA ATT	TA C	TA	TA AT	TA A	The A	THE C		5 5 5 5
36 ² Joseph Lee	7	18 28 38 HR 88	16 28 38 HR BB	18 28 38 HR 88	18 28 38 HR 88	18 28 38 HR 88	18 28 38 HR 68	18 28 38 HR 88	18 28 38 HR 88	18 28 38 HR 88	7 7 7 7
303cpii Lee	/		1								8 8 8 8
		XX	XX	XX	XX	XX	XX	XX	C X	\times \times	10 10 10 10
				HAZC.		HAVE.	HAC	HALL	HAAC		98 98 91 11
21 Isaac Choi		18 28 38 HR 88	18 28 38 HR 88	18 28 38 HR 88	18 28 38 HR 88	18 28 38 HR 88	18 28 36 HR BE	18 28 38 HR 88	18 28 38 HR 88	18 28 38 HR B8	12 12 12 12 13 13 13 13
		CICK					* ^ 3				14 14 14 14
_	-	SICK	XX	X X	X X	XX	XX	X X	X X		16 16 16 16
		Hive			HINA				HIM		17 17 17 17 17 18 18 18 18
11 * Jessica Sims	1	18 28 38 HR 88	18 26 38 HR 88	18 28 38 HR 88	18 28 38 HR BB	18 28 38 HR BE	18 28 38 HR 88	18 28 38 HR 88	18 28 38 HR 88	18 28 38 HR BB	19 19 19 19
Verbal IW				1							20 20 25 29 21 21 21 21 21
		HA A				His in			His A		22 22 22 22
3 Di D. I		18 28 38 HR RR	10 70 10 10 00	18 20 38 HD 88	19 30 30 NO BE	10 20 30 40 00	18 28 28 HD 88	10 20 30 HD 80	18 28 38 MD 88	18 28 38 HR BB	23 23 23 23 23 24 24 24 24 24
Bianca Rock	5	10.20 30 mg	2000	D20301110	10.25 30 IM S	223	10.00	223	D.20 30 1m 3		25 25 25 25
			VV	VV	VV				VV		26 26 36 26 27 27 27 27 27
		The C	TIL /	The A	TIN	TA.	THE T		The A		28 28 28 28
3 Blake Jones	-	18 28 38 HR 88	18 28 3Å HR 88	18 28 38 HR 88	18 28 38 HR 88	18 28 38 HR BB	18 28 38 HR 88	18 28 38 HR 88	18 28 38 HR 88	18 28 38 HR 88	20 20 20 20 20 30 30 30 30
	6										21 21 21 21
Ineligible Catch	- 0	XX	V V	X X	V X	N X	1	V	VOY		32 32 32 32 32 33 33 33 33
		HAZO	HA CO	ALC:	HAX	HA X	HA Z		HA C		34 34 34 34
5 Nila Ayda	4	18 28 38 HR 88	18 28 38 HR 88	18 28 38 HR 88	18 28 38 HR BB	18 28 38 HR BB	18 28 38 HR 88	18 23 38 HR 88	18 28 38 HR RE	18 28 38 HR B8	35 35 35 35 36 36 36 36
	-						* ^		* ^		20 20 20 20
	-	XX	XX	X	XX	XX	XX	XX	XX	\times \times	39 39 39 39
		HAVE	HAVE	HAVE	HINA	HMAL		HAZ	HIVA		40 40 40 40
92 * Maria Gomez	9	18 28 38 HR 88	16 28 38 HR 88	18 28 38 HR 88	18 28 38 HR 88	18 28 38 HR 88	18 28 38 HR 88	18 28 38 HR 88	18 28 38 HR 88	18 28 38 HR 88	41 41 41
											6 6 6 6
		H 1	X X	A /	H X	X X	XX X	X 2	X X		45 45 45 45
	-	10 20 30 40 00	40 30 10 UD 00	W 20 VO US 00	40 VO VO UD 00	50 YO YO UO DO	10 10 10 UD 00		50 30 30 UD 00	18 28 38 HR 88	46 46 46 46
Timothy Hays	3	18 28 38 HR B8	10 20 30 HK 00	10 20 36 PK BO	18 28 36 HK 00	10 20 30 RES DO	10 20 30 FIN 50	15 25 36 FR 50	10 20 30 HK BC	10 20 20 HK 00	47 A7 47 47 48 49 48 48
											40 40 40 40 50 50 50 50
		The A			TIN A	TIN A	TIL /		The C		51 51 51 51
7 10	-	18 26 38 HR 88	18 28 38 HR 88	18 28 38 HR 88	18 28 38 HR BE	18 28 38 HR 88	18 28 38 HR 68	18 26 36 HR 88	18 28 38 HR 88	18 28 38 HR BB	20 20 20 20 20 20 20 20
7 Deonard Oswald		7	1	1	1	1	()	(2.2.3	13 X S		54 54 54 54
itart catch B5	2 5	XX	X.X	VY	VY	VY	VV	VV	NY	Y Y	58 88 88 88 56 56 56 56
. 100		HAZO	Th. A	HAXC	HA.C	HA.C		TAX	The C		56 56 56 56 57 57 57 57
3 " Ivan Gerhold	8	18 28 38 HR 88	18 23 38 HR 88	18 28 38 HR 88	18 28 38 HR 88	18 28 38 HR BE	18 28 38 HR B	18 28 38 HR BE	18 28 38 HR B	B 18 28 38 HR 88	50 50 50 50 5
J Ivan Gernoid	0	(1)						Y A	1		60 60 60 60
		XX	XX	XX	XX	XX	Y X	XX	XX		67 61 61 61 6
		HA (C)		HAZE	HA	HAVE	HAC	HALL	HAA		6 6 6 6
5 Anne Harrison	2	18 28 38 HR 88	18 28 38 HR 88	18 28 38 HR B8	18 28 38 HR BE	18 28 38 HR BE	18 28 38 HR B	18 28 38 HR BE	18 28 38 HR 8	B 18 28 38 HR 88	64 64 64 6
Stop catch B5	NP .	(1)	A				X	X A	X		66 66 66 66
neligible pitch	INF	XX	XX	XX	XX	XX	XX	XX	XX		67 67 67 67 68 68 68
Tendinic bitteri		HANG	HALL	HA	HIM	HIN.	HALL	HALL	HINA	Historia	69 69 69 60



EJECTED PLAYERS OR COACH

	PLANTE	P05	10 30 30 10 50	20 10 10 10 10	-
10	Roberta Ruiz		1B 2B 36 HR 68	多四男用版	
In	eligible pitch		XX	XX	1
36	2 Jacoph Lag		18 28 38 HR 88	18 28 38 HR 88	18
36	² Joseph Lee	7	775	7	7
_			XX	XX	1
		-			
21	Isaac Choi	2	18 28 38 HR 88	10 23 30 HK 66	-
			VV	$\times \times$	2
			HA CO		
41	Jessica Sims	1	18 28 38 HR 88	18 23 38 HR 88	18
V	erbal IW	1 3			1
		8	TAXO	TAXO	Ŧ
7	⁵ Bianca Rock	5	18 28 38 HR 88	18 28 38 HR 88	18
					(
			HA C	The Co	T
33	Blake Jones	6	18 28 38 HR 88	18 28 3 HR 58	18
	Ineligible Catch	0			0
-	The same cateri		H X	TA K	7
15	7 Nila Ayda		18 28 38 HR 88	18 28 38 HR 86	
12	Mila Ayua	4		(A	
-			XX	H.	4
92	*	1	18 28 38 HR 88	A HID PO	18
92	Maria Gomez	9			7
			X	XX	X
		- 5			-
1	Timothy Hays	3	0 20 36 MM BB	18 23 38 HR 88	100
EJ	ECTED T6 1 out		YY	YY	1
			HAC		
17	Leonard Oswald		18 28 38 HR 88	18 23 38 HR 56	B
Star	rt catch B5	2 5			1
			TA CO	TA CO	Ŧ
23	" Ivan Gerhold	8	18 28 38 HR 88	18 28 38 HR 58	18
	************				1
			HDV0		
5	Anne Harrison	2	16 2B 36 HK 68	10 23 36 HR 56	-
	p catch B5 ligible pitch	NP 5	VV	VV	1
					_

If player, in ink, write information

Make sure Board Member is informed as soon as possible





Logging this information could help the umpire if there are any questions.





Scorekeepers and Pitch Counters PITCHING & CATCHING



PITCHING RULES — SOFTBALL

Major and Below

- One day rest is required before first TOC game
- Less than 7 innings No rest is required
- 7 or more innings 1 day rest is required
- Can not pitch in more than 12 innings in a day
- Can return to pitch at anytime, but only once in the same inning as removed, provided the pitcher was not removed from the game.

Junior/Senior

- There are no restrictions, limits, or days rest
- Can be removed from the game and reenter as pitcher for that inning, and can only reenter once
- Pitcher remaining in the game, may return at any time, but only once in the same inning as removed

Suspended games resumed the following calendar day: The pitchers of record at the time the game was halted may continue to pitch to the extent of the remaining eligibility that pitcher would have had during the previous day. However, in no event shall any pitcher pitch more than twelve (12) innings in any game.



PITCHING LIMITS AND REST

- BASEBALL

Pitch Limits & Rest Requirements

Senior League							
12-year-old	85 Maximum						
13 – 16-year-old	95 Maximum						

Days Rest

1-30 pitches 0 days

31-45 1 day

46-60 2 days

61-75 3 days

76+ 4 days

Days Rest (12 yr old)

4 00 11 1	0 1
1-20 pitches	0 days

21-35 1 day

36-50 2 days

51-65 3 days

66+ 4 days

League Age	
8-year-old	50 Maximum
9 – 10-year-old	75 Maximum
11 – 12-year-old	85 Maximum
13 – 16-year-old	95 Maximum

Days Rest

1-20 pitches 0 days

21-35 1 day

36-50 2 days

51-65 3 days

66+ 4 days



PITCHING RULES — BASEBALL

Threshold

If a pitcher reaches a day(s) of rest threshold while facing a batter, the pitcher may continue to pitch until:

- The batter reaches base
- The batter is retired
- Third out is made to complete the half inning or the game
- The pitcher is removed from the mound prior to the batter completing his/her at bat.

The pitcher will only be required to observe the calendar day(s) rest of the threshold he/she reached during that at-bat, provided that pitcher is removed, or the game is completed before delivering a pitch to another batter.



BASEBALL DAILY LIMITS

Daily Game Limits for Pitchers (Threshold Applies)

Intermediate and Below

Only One Game per Day

12 Year Old Jr/Sr

Only One Game per Day

Junior/Senior

30 or less in Game 1, may pitch in another game that day

More than 30, one game only

Threshold applies to determine the count

Under no circumstances shall a player pitch in three (3) consecutive days.

A game suspended, does count towards pitching a day.



PITCHING RULES - BASEBALL

Pitchers, once removed from the mound:

- Major and Below May not return
- Intermediate/Junior/Senior A pitcher remaining in the game, but moving to a different position, can return as a pitcher anytime in the remainder of the game, but only once per game.



PITCHER TO CATCHER

Pitcher to Catcher- Regulation VI - Pitchers (Baseball)

41 or more pitches may not catch for remainder of the Day (Threshold applies)

Pitcher starts batter, first pitch is the 40th pitch.

Pitcher completes the batter at 45 pitches.

Yes, may become catcher

Pitcher starts batter, first pitch is 41st pitch or greater.

May not catch remainder of the Day







Little League Official District

CATCHER TO PITCHER

Regulation VI – Pitchers (Baseball)

Any player who had played the position of catcher in four (4) or more innings in a game is not eligible to pitch on that calendar day.



Regulation VI – Pitchers (Baseball)

Any player who had played the position of catcher

- In three (3) or less innings in a game
 - Moves to Pitcher and delivers
 - Not Senior League: 21 or more pitches (threshold)
 - Senior League: 31 or more pitches (threshold)

May not be catcher for the remainder of the calendar day



Catching one pitch in an inning; counts as catching an inning



IMPORTANT TO TRACK CATCHER

INNINGS - BASEBALL

			_
12	Lee Roth	3	
15	Míchael Macdonald	4	
5	Mícheal Kaí	6	
6	Bella Smith	2	=Starting Catcher
8	Julio Cardenas	4	
			= Catcher bottom of third
7	Isaíah Morrís	2(B3-5)	and caught in 5th inning
11	Joe Chung	1	
9	Robert Newman	5	
		- 1 - 1 - 1	=became catcher bottom
5	Thomas Turner	9 2(B5)	of fifth
2	Eríc Gray	7	
6	Kyle Lamb	8	
	Substitutes		
7	Isaíah Morrís		
15	Michael Macdonald		

Catching one pitch in an inning, counts as catching an inning



VERBAL INTENTIONAL WALKS

All Divisions

- *Anytime during at Bat
- *Batter is placed on 1st base
- *Appropriate number of balls are added to pitch count

Track Players

Each player may only be verbally intentionally walked once

You can still intentionally walk anyone without limits by throwing pitches





Batting Out of Turn



SCORING BATTING OUT OF TURN

Scorekeeper may not alert anyone of batting out of turn.

- 1. Batter "Sam" bats when "Palmer" should be up. If fixed while Sam is batting, Palmer takes Sam's place with the count Sam incurred.
- 2. Batter "Sam" bats when "Palmer" should be up. Team protests after Sam completes at bat but **before** next pitch is thrown:
 - Palmer is out and Sam is removed from base.
 - Any players advanced on ball batted in play, are put back to spot of last pitch.
 - Next batter after Palmer is proper batter, which might be Sam.
- 3. Batter "Sam" bats when "Palmer" should be up. Team protests after Sam completes at bat *and after* next pitch is thrown (or no protest):
 - Batter <u>after</u> Sam is proper batter.
 - This might skip people in the lineup.



SCORING BATTING OUT OF TURN

Scenario One:

Sam comes up to bat, realize mistake and put Palmer in batter's box.

Palmer takes the count Sam left off with.

	Line-Up	Inning One	Inning Two
1	Angela	(\Diamond
2	Antonia	K)	\Diamond
3	Lee	(\Diamond
4	Palmer		\Diamond
5	Sam		\Diamond
6	Sammie		\Diamond
7	Ash		\Diamond
8	Kris		\Diamond
9	Lee		\Diamond



SCORING BATTING OUT OF TURN

Scenario Two:

Sam comes up to bat, Sam reaches first base, defense team protests.

Palmer is out.

All players return that advanced on a played ball. If a player steals, they will retain their steal. Sam is up to bat.

	Line-Up	Inning One	Inning Two
1	Angela	(\Diamond
2	Antonia	*	\Diamond
3	Lee	\(\hat{k}\)	\Diamond
4	Palmer	\Diamond	BOT
5	Sam	$\langle \rangle$	\Diamond
6	Sammie		\Diamond
7	Ash	\supset	\Diamond
8	Kris	\Diamond	\Diamond
9	Lee	\Diamond	\Diamond



SCORING BATTING OUT OF TURN

Scenario Three:

Sam comes up to bat, Sam reaches first base, no protest and next pitch happens.

Sammie is next legal batter.

Note:

If Sammie had taken Palmer's at bat with no protest, Next legal batter would be Ash

	Line-Up	Inning One	Inning Two
1	Angela		\Diamond
2	Antonia	X	\Diamond
3	Lee		\Diamond
4	Palmer		\Diamond
5	Sam		\bigcirc_{1g}^{5}
6	Sammie		\Diamond
7	Ash		\Diamond
8	Kris		\Diamond
9	Lee	\nearrow	\Diamond





QUESTIONS



HELPFUL WEBLINKS

For those that would like some basic tutorials of overall scorekeeping, these links are helpful.

- Little League 101
- Alemda Little League Videos
- West Seattle Little League Videos
- Alhambra Little League Videos